Mathematics

Second Practice Test 1 Level 5-7 Calculator not allowed

Please read this page, but do not open your booklet until your teacher tells you to start. Write your name and the name of your school in the spaces below.

First name

Last name

School

Remember

- The test is 1 hour long.
- You must not use a calculator for any question in this test.
- You will need: pen, pencil, rubber and a ruler.
- Some formulae you might need are on page 2.
- This test starts with easier questions.
- Try to answer all the questions.
- Write all your answers and working on the test paper do not use any rough paper. Marks may be awarded for working.
- Check your work carefully.
- Ask your teacher if you are not sure what to do.

Instructions

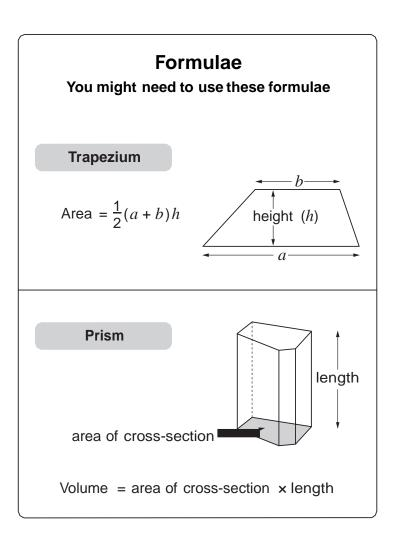
Answers

This means write down your answer or show your working and write down your answer.

Calculators



You **must not** use a calculator to answer any question in this test.



(a) Show that 9 × 28 is 252

1 mark

(b) What is **27 × 28**?

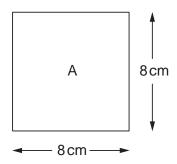
Ø

You can use part (a) to help you.

2 marks

2. (a) I have a square piece of paper.

The diagram shows information about this square labelled A.



I fold square A in half to make rectangle B.



Then I fold rectangle B in half to make square C.

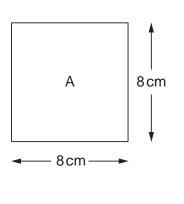
С

Complete the table below to show the area and perimeter of each shape.

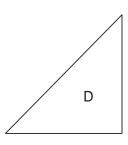
		Area	Perimeter
el.	Square A	cm ²	cm
	Rectangle B	cm ²	cm
	Square C	cm ²	cm

3 marks


(b) I start again with square A.



Then I fold it **in half** to make triangle D.



What is the area of triangle D?



1 mark

(c) One of the statements below is true for the **perimeter** of triangle D.
 Tick (✓) the correct one.

The perimeter is less than 24 cm.

The perimeter is 24 cm.

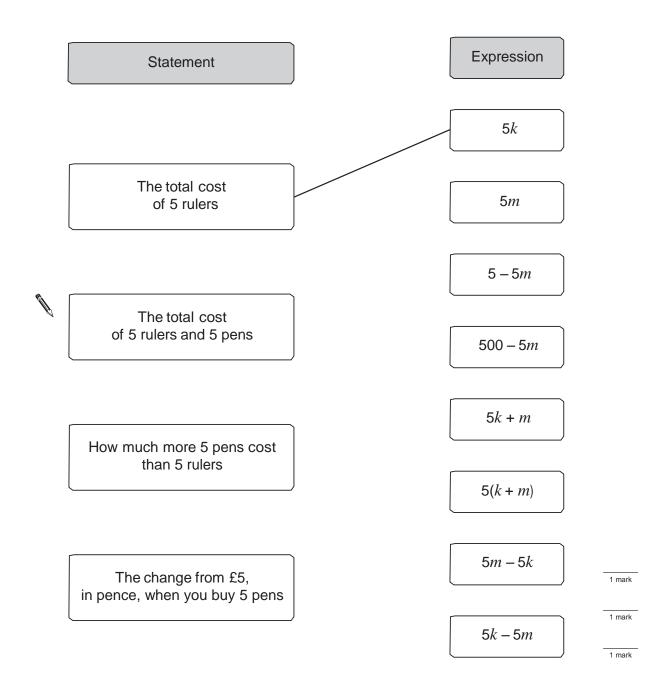
The perimeter is greater than 24 cm.

Explain your answer.

3. A ruler costs k pence.

A pen costs *m* pence.

Match each statement with the correct expression for the amount in pence. The first one is done for you.



4. (a) Work out the missing values.

 $10\% \text{ of } 84 = _$ $5\% \text{ of } 84 = _$ $2\frac{1}{2}\% \text{ of } 84 = _$

2 marks

(b) The cost of a CD player is £84 **plus** $17\frac{1}{2}\%$ tax.

What is the **total** cost of the CD player? You can use part (a) to help you.

Ø

£

2 marks

Solving

5. Solve these equations.

2k + 3 = 11



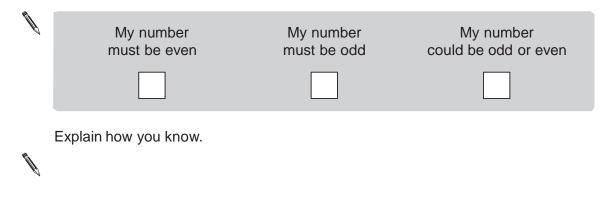
2t + 3 = -11



6. (a) I am thinking of a number.

My number is a multiple of 4

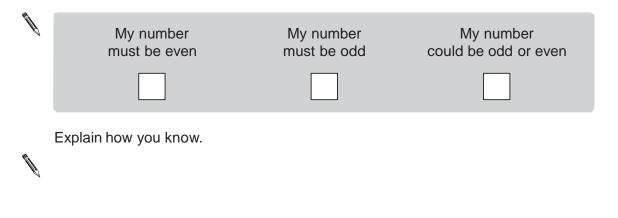
Tick (\checkmark) the true statement below.



(b) I am thinking of a **different** number.

My number is a factor of 20

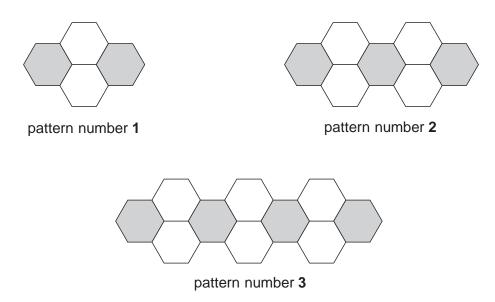
Tick (\checkmark) the true statement below.



1 mark

2 marks

7. Look at this sequence of patterns made with hexagons.



To find the number of hexagons in pattern number n you can use these rules:

Number of **grey** hexagons =
$$n + 1$$

Number of **white** hexagons = $2n$

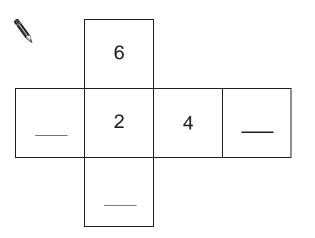
Altogether, what is the total number of hexagons in pattern number 20?

Ø

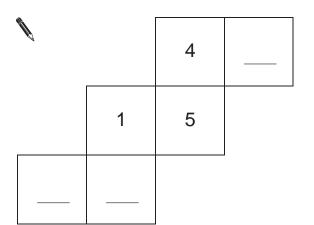
8. The diagrams show nets for dice.

Each dice has six faces, numbered 1 to 6

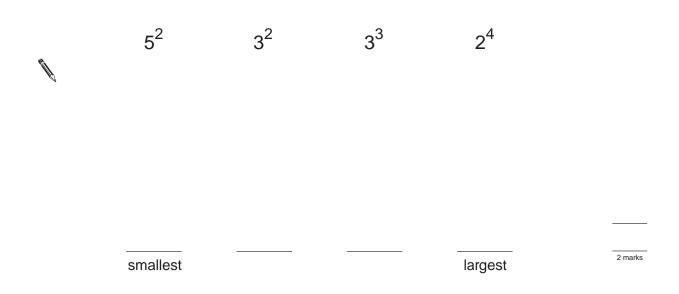
Write the missing numbers so that the numbers on **opposite faces add to 7**



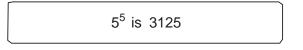
1 mark



9. (a) Put these values in order of size with the **smallest first**.



(b) Look at this information.

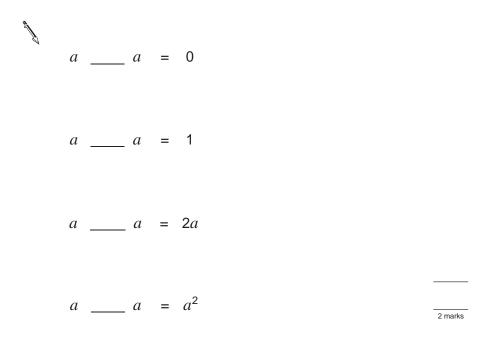


What is 57?

Ø

2 marks

10. Write the correct operations $(+ \text{ or } - \text{ or } \times \text{ or } \div)$ in these statements.



11. Solve this equation.

Ø

3y + 14 = 5y + 1

12. Hanif asked ten people:

'What is your favourite sport?'

Here are his results.

football	cricket	football	hockey	swimming
hockey	swimming	football	netball	football

(a) Is it possible to work out the mean of these results?

No

Ø	Yes	
4		

Explain how you know.

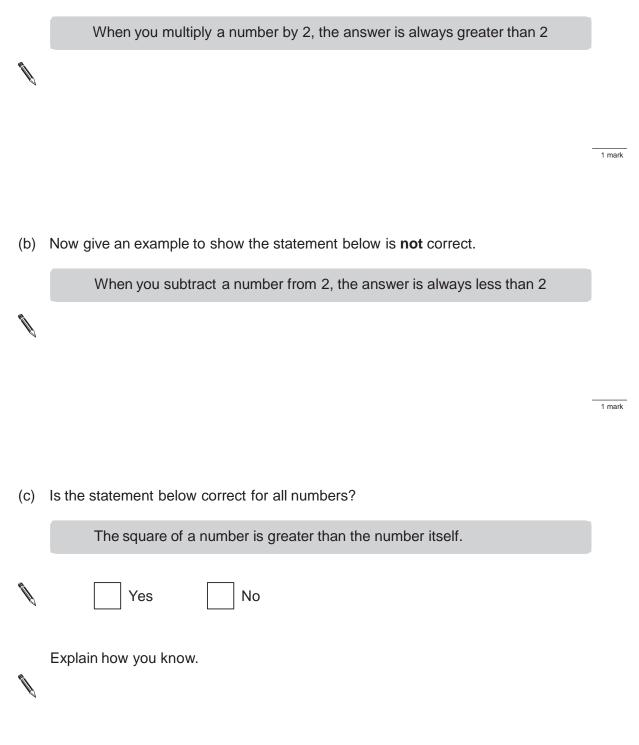
Ø

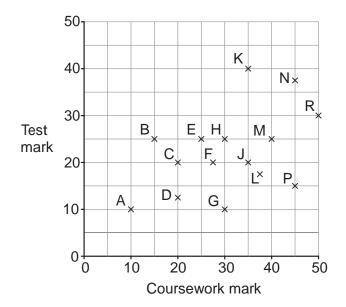
(b) Is it possible to work out the mode of these results?

Ŵ	Yes	No
N	Explain how you know.	

1 mark

13. (a) Give an example to show the statement below is **not** correct.





14. The scatter graph shows 15 pupils' coursework and test marks.

To find a pupil's total mark, you add the coursework mark to the test mark.

(a) Which pupil had the highest total mark?

Ø		
		1 mark

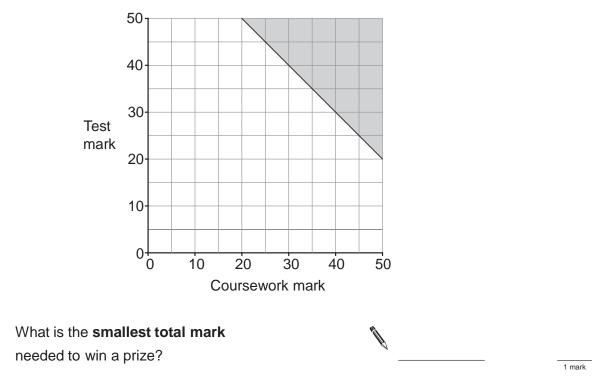
(b) Look at the statement below. Tick (\checkmark) True or False.

The range of coursework marks was greater than the range of test marks.

True

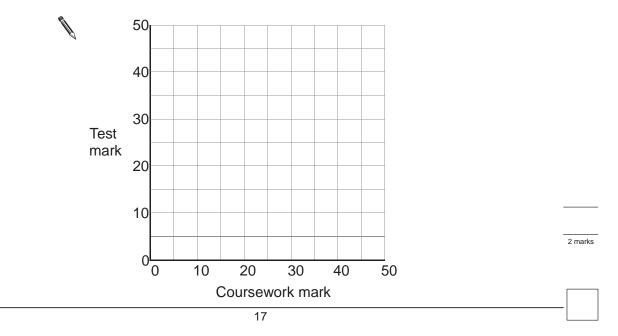
False
Explain your answer.

(c) Pupils with total marks in the shaded region on the graph win a prize.



- (d) Another school has a different rule for pupils to win a prize.
 - **Rule:** The coursework mark must be 25 or more, and the test mark must be 25 or more, and the total mark must be 65 or more.

On the graph below, shade the region of total marks for which pupils would win a prize.



Fractions

15. Work out

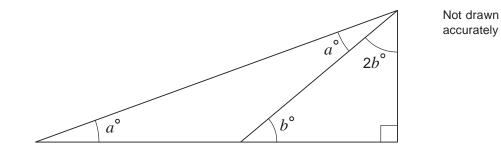
$$\frac{1}{4}$$
 + $\frac{1}{3}$ =

1 mark

1 mark

$$\frac{3}{5}$$
 - $\frac{1}{15}$ =

16. Look at the triangle.



Work out the value of a

Ø

a = _____

3 marks

3 marks

17. Write the missing numbers in these multiplication grids.

×	8	
9	72	
-6		30

×	0.2	
3		1.2
		6

1 mark

1 mark

1 mark

18. A teacher asked 21 pupils to estimate the height of a building in metres. The stem-and-leaf diagram shows all 21 results.

6	5	represents 6.5 m	6 7 8 9 10 11	5	9				
			7	0	2	6	8	8	
			8	3	3	5	7	7	9
			9	0	5	5	5		
			10	4	8				
			11	2	7				

- (a) Show that the **range** of estimated heights was **5.2m**. Ø
- (b) What was the median estimated height?
- m
- (c) The height of the building was **9.2 m**. What percentage of the pupils over-estimated the height?



19. In a quiz game two people each answer **100 questions**.

They score one point for each correct answer.

The quiz game has not yet finished.

Each person has answered **90 questions**.

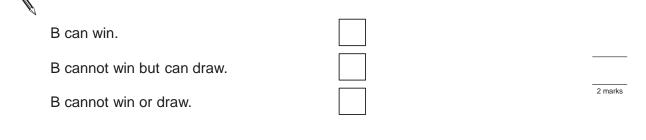
The table shows the results so far.

Person A	Person B
60% of the first 90 questions correct	50% of the first 90 questions correct

Can person B win the quiz game?

Explain your answer.

Tick (\checkmark) your answer.



20. Solve these simultaneous equations using an algebraic method.

$$3x + 7y = 18$$

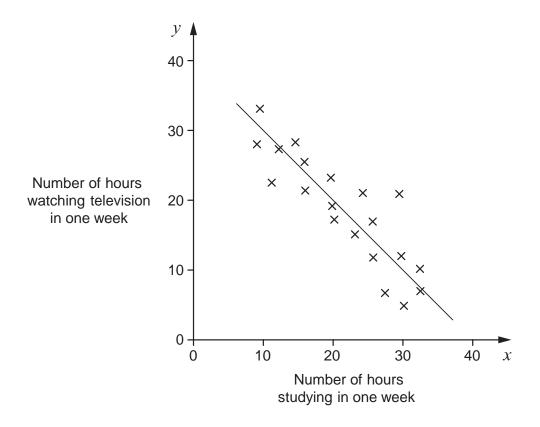
 $x + 2y = 5$

You **must** show your working.

Ø



21. A pupil investigated whether students who study more watch less television.The scatter graph shows his results. The line of best fit is also shown.

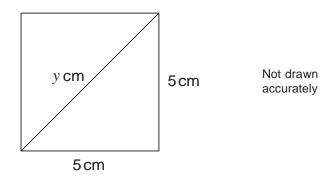


(a) What type of correlation does the graph show?

Ø



(b) The pupil says the equation of the line of best fit is y = x + 40Explain how you can tell that this equation is **wrong**. **22.** The diagram shows a square with side length 5 cm.



The length of the diagonal is y cm.

Show that the value of y is $\sqrt{50}$

END OF TEST

END OF TEST